## **PT Cisarua Mountain Dairy Tbk**

**3Q 2022 Results Presentation** 

31 October 2022





### **Disclaimer**



**IMPORTANT:** You must read the following before continuing. By attending the meeting where this presentation (this "presentation"), is made, or by reading the presentation materials, you are agreeing to maintain absolute confidentiality regarding the information disclosed in this document and to be bound by the following limitations:

This presentation is for informational purposes only. It is not intended for potential investors and does not constitute or form part of, and should not be construed as an offer or the solicitation of an offer to subscribe for or purchase securities of PT Cimory Mountain Dairy Tbk (the "Company"), and nothing contained therein shall form the basis of or be relied on in connection with any contract or commitment whatsoever. The information in this presentation has been prepared by representatives of the Company for use in presentations by the Company and does not constitute a recommendation regarding the securities of the Company. No other party accepts any responsibility whatsoever, or makes any representation or warranty, express or implied, for the contents of these materials, including their accuracy, completeness or verification or for any other statement made or purported to be made in connection with the Company and nothing in these materials or at this presentation shall be relied upon as a promise or representation in this respect, whether as to the past or the future.

No representation or warranty, express or implied, is made as to, and no reliance should be placed on, the fairness, accuracy, completeness or correctness of the information, or opinions contained herein. Neither the Company nor any of the Company's advisors or representatives shall have any responsibility or liability whatsoever (for negligence or otherwise) for any loss howsoever arising from any use of this presentation or its contents or otherwise arising in connection with this presentation. Further, nothing in this document should be construed as constituting legal, business, tax or financial advice. The information set out herein is still in draft form and may be subject to updating, completion, revision, verification and amendment and such information may change materially. All information herein reflects prevailing conditions as of the date of this presentation or as of the dates specified in this presentation, all of which is subject to change.

It should be understood that subsequent developments may affect the information contained in this presentation, which neither the Company nor its advisors or representatives are under an obligation to update, revise or affirm.

This presentation also contains certain statistical data and analyses (the "Statistical Information") which have been prepared in reliance upon information furnished by the Company and/or third party sources. The Company has not independently verified the accuracy of any Statistical Information herein that has been attributed to third party sources. Numerous assumptions were used in preparing the Statistical Information, which assumptions may or may not appear herein. As such, no assurance can be given as to the Statistical Information's accuracy, appropriateness or completeness in any particular context, nor as to whether the Statistical Information and/or the assumptions upon which they are based reflect present market conditions or future market performance. You should not unduly rely on such information.

This presentation contains forward-looking statements and other information that involves risks, uncertainties and assumptions. Forward-looking statements are statements that concern plans, objectives, goals, strategies, future events or performance and underlying assumptions and other statements that are other than statements of historical fact, including, but not limited to, those that are identified by the use of words such as "anticipates", "estimates", "expects", "intends", "predicts", "projects" and similar expressions. Such forward-looking statements include, without limitation, statements relating to the competitive environment in which the Company operates, general economic and business conditions, political, economic and social developments in the Asia-Pacific region (in particular, changes in economic growth rates in Indonesia and other Asian economies), the Company's production and expansion plans, costs and liabilities, growth forecasts for the Company and its industry and other factors beyond its control. Actual outcomes may vary materially from those indicated in the applicable forward-looking statements. Any forward-looking statement or information contained in this presentation speaks only as of the date the statement was made. The Company, its affiliates, advisers or representatives assumes no obligation to update any information contained in this presentation or to publicly release any revisions to any forward-looking statements to reflect actual results or events or circumstances that occur or that we become aware of after the date of this presentation.

This presentation is not an offer of securities for sale in the Republic of Indonesia and does not constitute a public offering in Indonesia under the Indonesian Law No. 8 of 1995 on Capital Market and its implementing regulations.

This document is not an offer of securities for sale in the Republic of Indonesia and is not intended to constitute a public offering under Indonesian capital market laws and regulations ("Indonesian Capital Market Law"). Neither this presentation nor any portion hereof may be sent or transmitted to the Republic of Indonesia or any jurisdiction where it is unlawful to do so. Any failure to comply with these restrictions may result in a violation of the Indonesian Capital Market Law or the applicable laws of other jurisdictions. The securities of the Company have not been and will not be registered under the United States Securities Act of 1933, as amended (the "Securities Act"), and may not be offered, sold or delivered within the United States securities laws.

This presentation and the information contained herein is being furnished to you solely for your information and may not be reproduced or redistributed to any other person, in whole or in part in any manner. In particular, neither the information contained in this presentation nor any copy hereof may be, directly or indirectly, taken or transmitted into or distributed in the United States, Canada, Australia, Japan or any other jurisdiction which prohibits the same except in compliance with applicable securities laws. Any failure to comply with this restriction may constitute a violation of the United States or other national securities laws. No money, securities or other consideration is being solicited, and, if any is sent in response to this presentation or the information contained herein, it will not be accepted. This document may not be taken away.

## **Our Presenters Today**



Farell Sutantio

President Director

Group Chief Executive Officer



Bharat Joshi

Director

Chief Financial Officer

& Investor Relations



Axel Sutantio

Director


MP Chief Executive Officer

## Agenda



1	Financial Results	5
2	Operational Performance	13
3	Key Takeaways	17

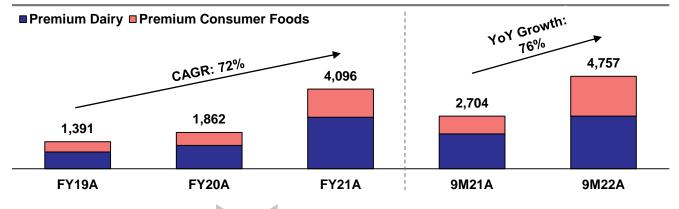
## 1 Financial Results



#### **Net sales**



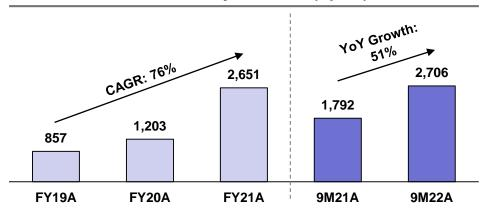




#### Commentary

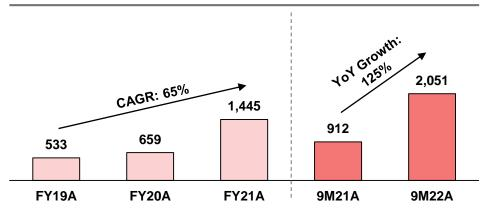
 Continued topline expansion YoY in 9M22, driven by strong growth in Premium Dairy and exceptional growth in Premium Consumer Foods

#### **Premium Dairy Net Sales (Rp bn)**



Growth primarily attributable to continued success of UHT
 Milk and Cimory Pouch

#### **Premium Consumer Foods Net Sales (Rp bn)**

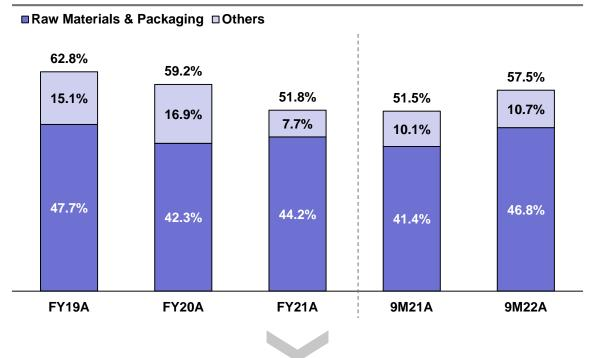


 Growth primarily attributable to strong performance from Kanzler Singles and Kanzler Nuggets, as well as Kanzler Meatballs

### **Gross profit**







YoY due to inflationary pressures driving up the price of Raw Materials & Packaging as well as Direct Labour

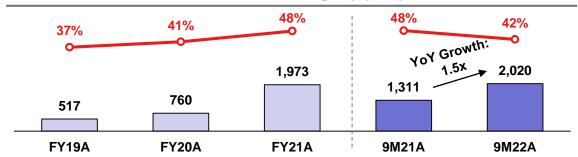
Commentary

Increases in Cost of Sales as a % of Net Sales.

 Increased overheads associated with production capacity expansions which have addressed overhangs in demand for Cimory products



#### **Gross Profit & Margin (Rp bn)**



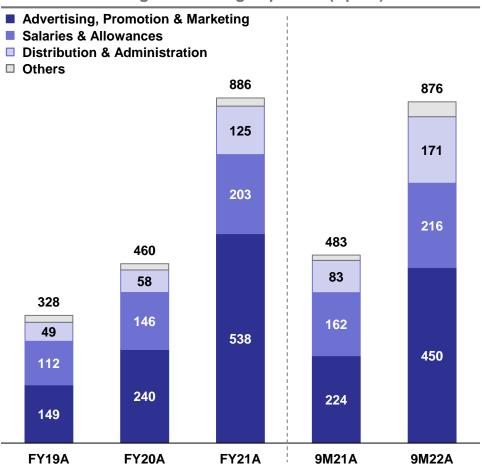
#### Commentary

- Strong YoY Gross Profit growth in 9M22 driven by significant top-line Net Sales expansion
- Decline in Gross Margins primarily attributable to inflationary pressures, as well as changes to the product mix

## **Selling & marketing expenses**

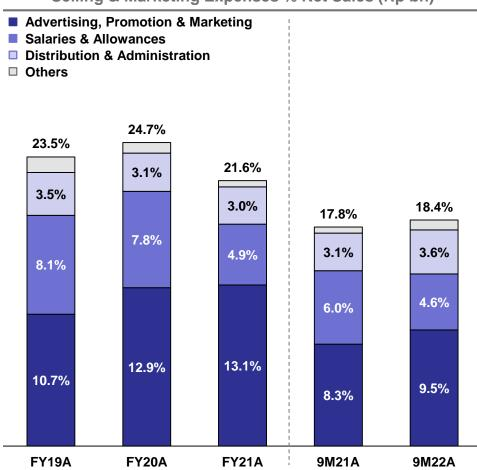






 Continually growing expenditure on Advertising, Promotion & Marketing, as our digital marketing strategy is accelerated to promote brand adoption

Selling & Marketing Expenses % Net Sales (Rp bn)

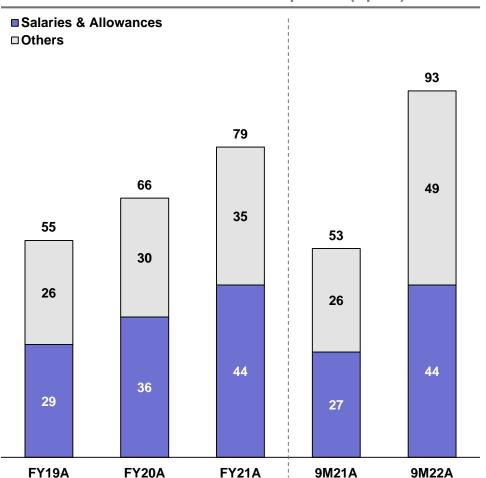


 Ongoing investments in Advertising, Promotion & Marketing in to support new SKU launches in throughout 3Q22

### **General & administrative expenses**

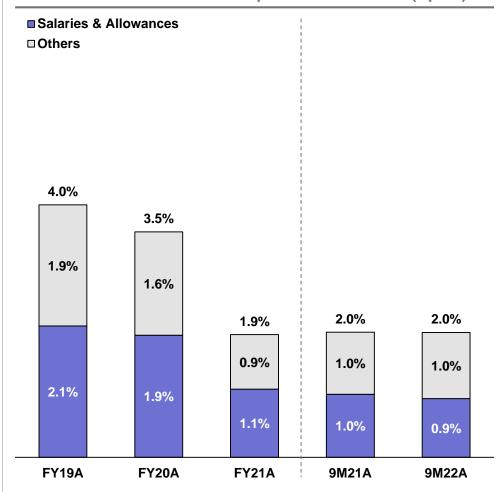






 YoY growth in Salaries & Allowances expenses as operations continue to expand to support top-line growth

**General & Administrative Expenses % Net Sales (Rp bn)** 

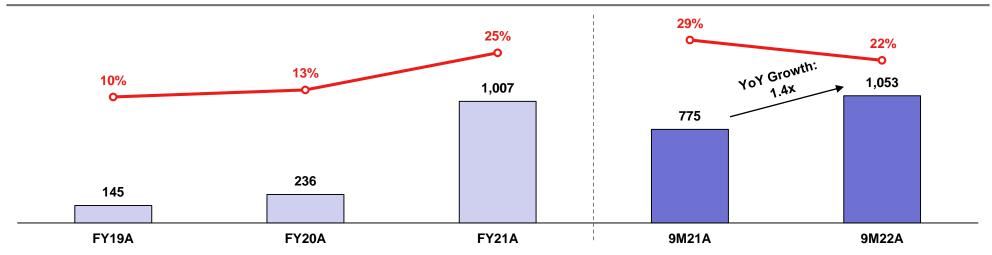


 General & Administrative Expenses as a % of Net Sales has stabilised at optimal levels

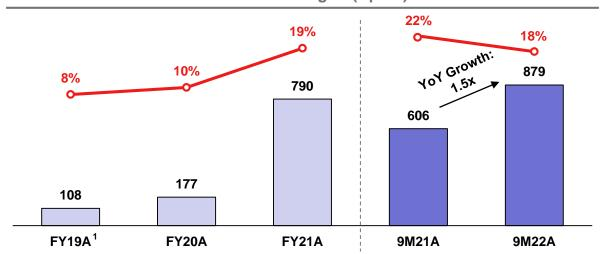
## **Operating & net profit**



#### **Operating Profit & Margin (Rp bn)**



#### Net Profit & Margin<sup>1</sup> (Rp bn)



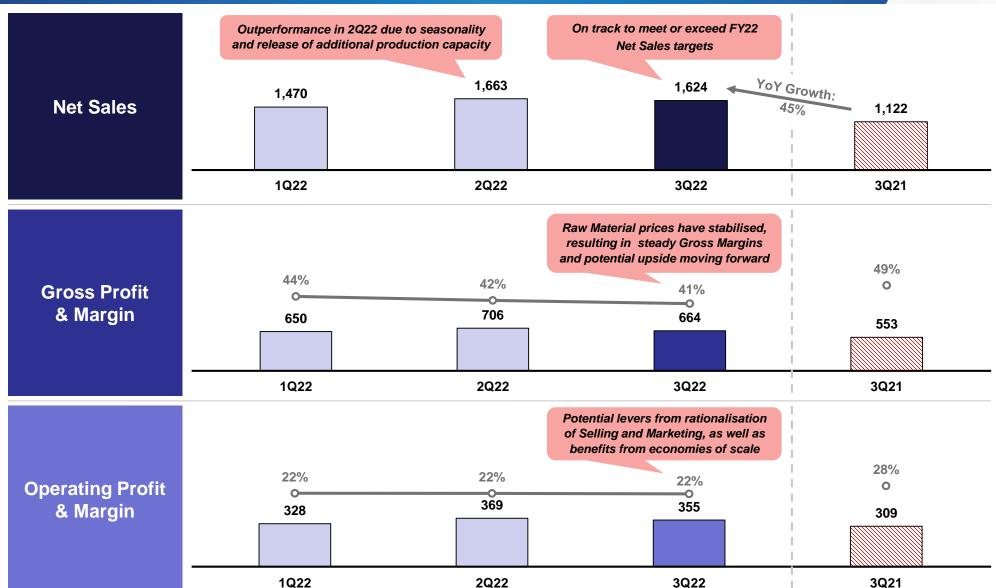
#### Commentary

- Strong top-line Net Sales performance flowing into improved Net Profit
- Significant Net Profit growth YoY with 1.5x growth from 9M21 to 9M22

## **Quarterly performance**



10

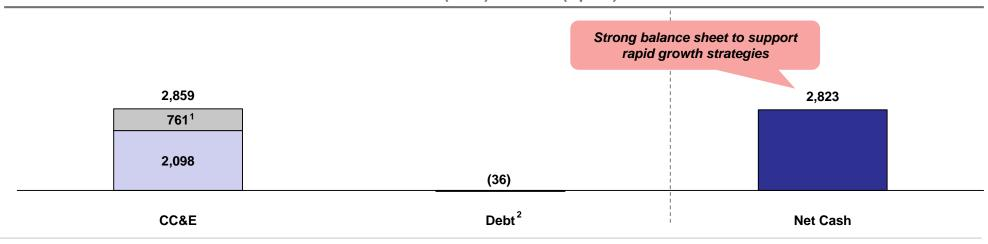


Note: Figures shown in RP bn.

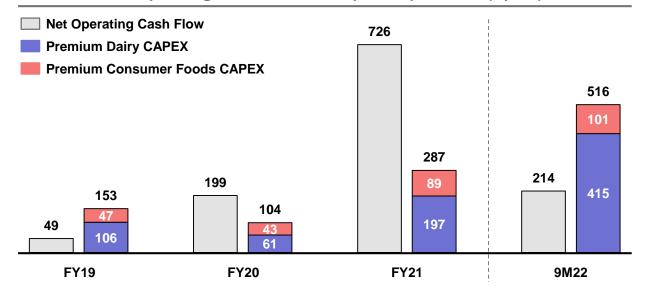
#### **Balance sheet & cash flows**







#### **Net Operating Cash Flows vs Capital Expenditure (Rp bn)**



#### Commentary

- Manufacturing capacity expansions from FY21's investments are now online and fulfilling growing demand, in line with IPO Use of Proceeds
- Strong Net Operating Cash Flows in 3Q22, aided by a reduction in the size of the required inventory buffer
- Healthy Net Cash Position will support continued execution of upcoming growth strategies

# 2 Operational Performance

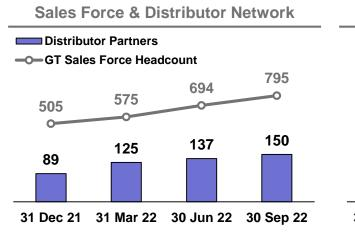


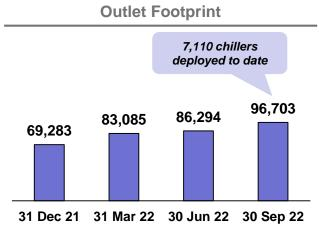
## Successful execution of our channel penetration strategies, with an emphasis on improving productivity per MCM agent



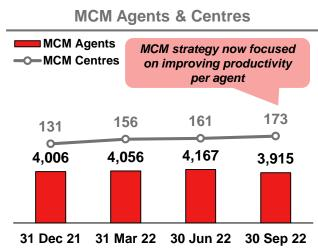
### **General Trade ("GT")**

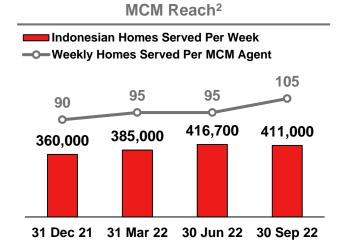






## Miss Cimory ("MCM")





## We will continue to drive growth by improving same store sales, increasing our channel footprint, and via new product innovations



Same Store Sales Growth

#### **Channel Expansion**

#### **New Products Categories & SKU Launches**



Maintain strong performance and growth within our core brands and product lines, supported by continued investments into sales and marketing



Focused on continuing to expand our General Trade footprint, and improve the productivity and quality of service within our MCM channel







Yoghurt Stick



NUU URT 164-bit star



UHT Nuggets Flavour Ext. Flavour Ext.

Pipeline of innovative product lines and flavour extensions to be launched throughout FY2023, supported by our digital marketing initiatives and substantial footprint across all key sales channels

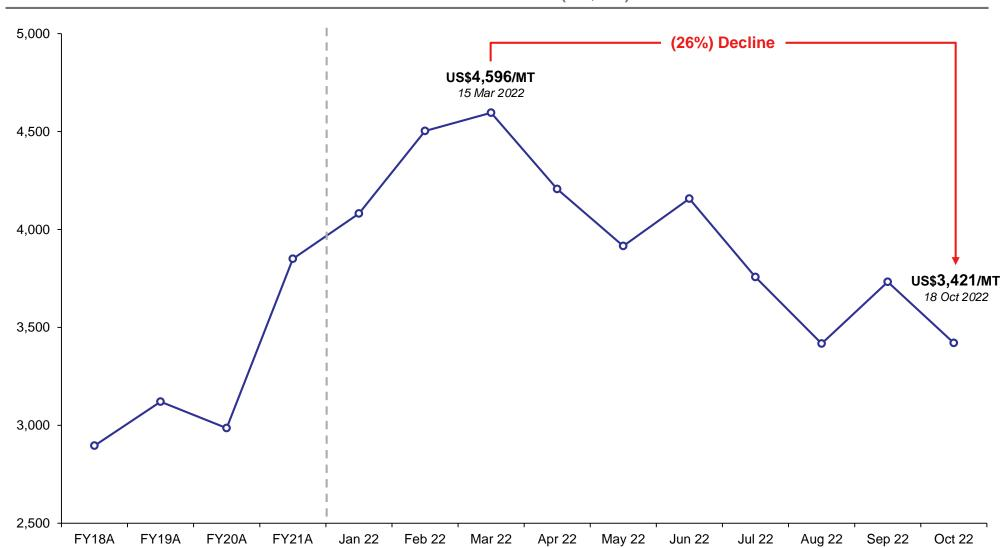
**Continued Top-Line Growth** 



# Price of raw materials continue to normalise, which if sustained will result in a positive impact on our Gross Margins







# 4 Key Takeaways



## Key takeaways



Rapid top-line Net Sales expansion in 9M22 of 76% YoY compared to 9M21, driven primarily by volume-based growth

Consumer foods continued to show exceptional performance of 125% YoY Net Sales growth in 9M22, driven by Kanzler Singles and Kanzler Nuggets



Potential upside from normalising raw material prices, which may translate to Gross Margin improvements moving forward

Substantial pipeline of new products to be launched over the next financial year, supported by increased investments in our digital marketing

